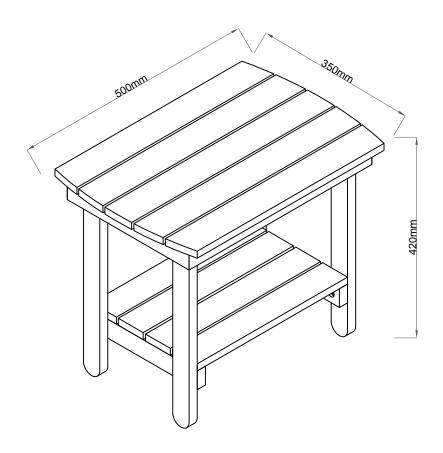


# ASSEMBLY INSTRUCTION REPLICA ADIRONDACK OUTDOOR SIDE TABLE ITEM CODE 65412

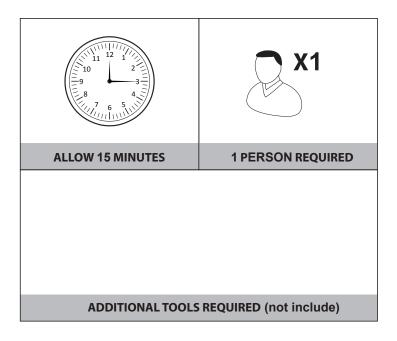
Imported by Amart Furniture Pty Ltd, Qld, Brisbane Australia. For any assistance with assembly or for missing parts please phone Amart Furniture, Customer Service Free call 1800 009 466



## PRE-ASSEMBLY PREPARATION

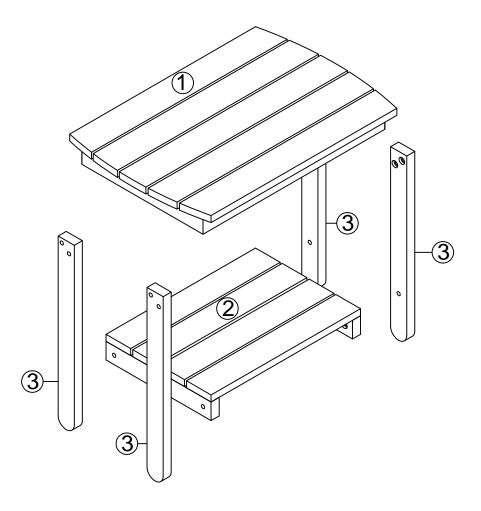
### Before you start:

- 1. Choose a clean, level, spacious assembly area. Avoid hard surfaces that may damage the product
- 2. Take care when lifting. Product should be assembled as near as possible to the point of use
- 3. Ensure that you have all required contents for complete assembly
- 4. Always read the assembly instructions carefully before beginning assembly.
- 5. Keep all hardware parts and packaging out of reach of small children.
- 6. Do not over tighten the screws and bolts as this may damage the threads



2

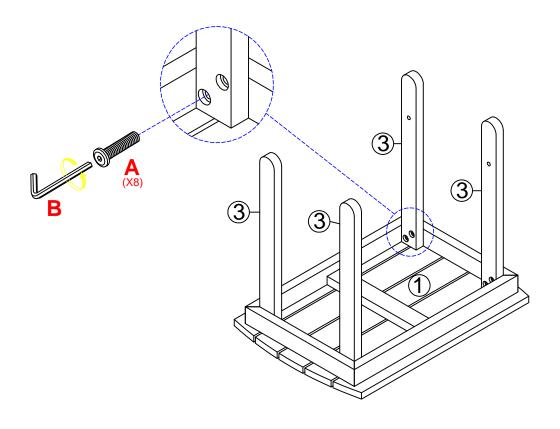
# **PARTS LIST**



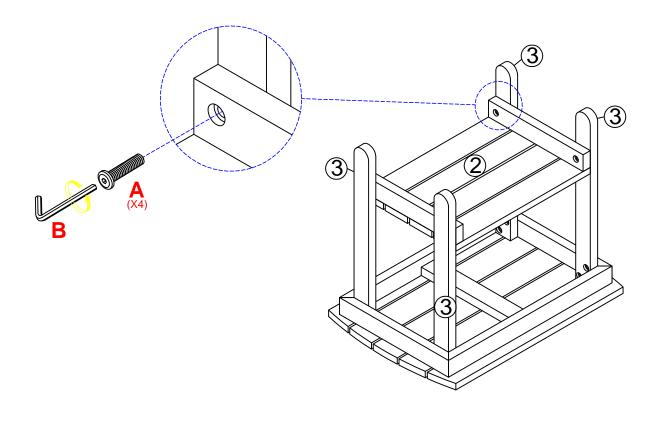
| NO. | PARTS LIST | QT'Y  |
|-----|------------|-------|
| 1   | Top Table  | 1 pc  |
| 2   | Shelf      | 1 pc  |
| 3   | Legs       | 4 pcs |

| NO. | HA | QT'Y          |        |
|-----|----|---------------|--------|
| Α   |    | Bolt M6x30mm  | 12 pcs |
| В   |    | Allen Key 4mm | 1 pc   |

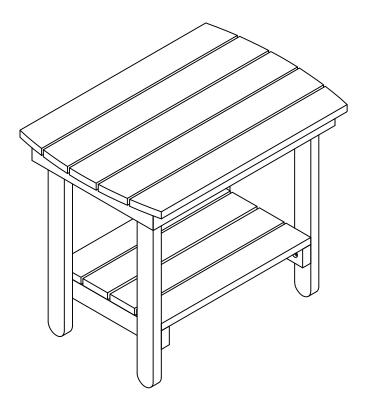
STEP 1: Attach 3 onto 1 using the bolts (A), tighten it up by using an allen key (B)



STEP 2: Attach 3 onto 2 using the bolts (A), tighten it up by using an allen key (B)



# ASSEMBLY IS COMPLETE



### IMPORTANT: CARE GUIDE FOR YOUR TIMBER FURNITURE

Congratulations! You have just purchased a quality product from Amart furniture.

Please read on for important information regarding your purchase...

A multi-step finish is applied to all our furniture, but all wood comes from nature. Because of this, there will be natural variations in surface texture and grain like knots, mineral streaks and sap runs that may affect the finish.

These differences in character are not defects, but distinctions that make each piece of furniture unique.

Our furniture is built to last. Following these steps for basic care should protect your investment for years to come.

#### **TIMBERS:**

- Prolonged exposure of timber items to the elements may cause premature deterioration
- Regular vacuuming and dusting of items is recommended
- Timber needs regular oiling. Please contact store of purchase for further details
- Minor cracking of timber is a natural process and will not compromise the strength of the timber
- To extend the life of your product the use of an Amart approved Outdoor Furniture Cover is highly recommended. Please contact store of purchase for further details

